# Buckton Vale Quarry Access Road

**Permit Application Report** 

**Churchill Enviro Ltd** 

Report No. K4859-ENV-R003-01 25 October 2022 Revision 01





### **Document Control**

Document: Permit Application Report

Project: Buckton Vale Quarry Access Road

Client: Churchill Enviro Ltd

Report Number: K4859-ENV-R003-01

**Document Checking:** 

	Revision/ Review	Details of Issue	Authorised		
Revision	Date		Prepared By	Checked By	Approved By
00	02 August 2022	Issued to Client	E Greenhalgh	P Roberts	P Roberts
01	25 October 2022	Issued to Agency	E Greenhalgh	C Finney	J Baxter

Disclaimer: Please note that this report is based on specific information, instructions and information from our Client and should not be relied upon by third parties.



www.ByrneLooby.com



### Contents

1	Intr	oduction	1
	1.1	Report Objectives	1
	1.2	Non-Technical Summary	1
2	App	lication Form Part A	2
	2.1	Question 5C and Appendix 1 – Details of Directors	2
3	App	lication Form Part B2	3
	3.1	Question 1a – Discussions before your application	3
	3.2	Question 3a and 3c – Relevant offences and finances	3
	3.3	Question 3b – Technical ability	3
	3.4	Question 3d – Management systems	3
	3.5	Question 5a – Provide a plan or plans for the site	3
	3.6 applie	Question 5b Provide the relevant sections of a site condition / baseline report if this s	3
	3.7	Question 5c – Provide a non-technical summary of your application	3
	3.8	Question 6 – Environmental risk assessment	4
4	App	lication Form Part B4	5
	4.1	Question 1 – What waste operations are you applying for?	5
	4.2	Question 2 – Point source emissions to air, water and land	5
	4.3	Question 3a – Technical Standards	5
	4.4	Question 3b – general requirements	6
	4.5	Question 3c and Appendix 2 – questions for specific sectors	6
	4.6	Question 4 – Monitoring	6
	4.7	Appendix 2 – Specific questions for inert waste landfill and deposit for recovery	
	opera	tions	6
5	App	lication Form Part F1	7
	Appen	dix A – Drawings	A
	Appen	dix B – Application Forms	В
	Appen	dix C – WRP and Approval Letter	C
	Appen	dix D – TCM Certificates	D
	Appen	dix E – EMS Summary	E



### 1 Introduction

### 1.1 Report Objectives

This report has been produced to support a Bespoke Permit application for a recovery activity by Churchill Enviro Ltd to construct an access road at Buckton Vale Quarry.

This document supports the permit application for the Site. It has been compiled to provide details and documentation to address the questions raised in the environmental permit application forms part A, B2, B4 and F1, attached as Appendix B.

### 1.2 Non-Technical Summary

A planning application was approved to extend the timescale for extraction of the remaining mineral reserve at Buckton Vale Quarry until 2042. The majority of the remaining reserve is located adjacent to the northern boundary of the site. The full depth of this material (approximately 32 m) has yet to be quarried and this represents a significant volume of valuable undisturbed material (approximately 960,000 m³).

It is understood however that a substantial quantity of overburden from elsewhere in the quarry was placed above this location historically. Previous access roads have since been removed with progression of the quarrying activities elsewhere in the site and it is no longer possible to access the overburden which must be removed prior to quarrying the mineral in that area. The overburden will ultimately be used in the low-level restoration scheme for the site.

In order to access the overburden and the mineral underneath it a new road needs to be constructed within the north-western area of the site to enable suitable plant to safely access the overburden and then the mineral. This road will ascend along the northwest and north quarry wall following existing quarry features where possible.

A Waste Recovery Plan (WRP) (referenced: K4859-ENV-R001-00) was approved by the Environment Agency (Agency) on 26th July 2022 which demonstrated that it would be financially viable for the Operator to use non-waste to construct the road and that the substitution test was met to use waste.



### 2 Application Form Part A

2.1	Question 5C and Appendix 1 – Details of Directors
Bren	dan James Maher
Role	: Secretary / Director
Date	of Birth:
Callı	um James Maher
Role	: Director
Date	of Birth:
Gera	rd Majella Maher
Role	: Director
Date	of Birth:
Matt	hew William Maher
Role	: Director
Date	of Birth:
Vinc	ent Joseph Maher
Role	: Director
Date	of Birth:



### 3 Application Form Part B2

### 3.1 Question 1a - Discussions before your application

WRP (referenced: K4859-ENV-R001-00) was approved by the Agency on 26th July 2022. The WRP and approval letter are attached as Appendix C.

### 3.2 Question 3a and 3c - Relevant offences and finances

Churchill Enviro Limited and its director have confirmed to ByrneLooby that they have not been convicted of any relevant offence and they have not been subject to current or past bankruptcy or insolvency proceedings.

### 3.3 Question 3b - Technical ability

The proposed Technically Competent Manager (TCM) for the site is Terry Annis. Copies of his WAMITAB certificate and continuing competence certificates are attached as Appendix D.

### 3.4 Question 3d - Management systems

Churchill Enviro Limited is committed to managing its activities in an environmentally responsible manner through the company's own Environmental Management System (EMS). A summary of the company's EMS that will be in place at permit issue is provided as Appendix E.

#### 3.5 Question 5a - Provide a plan or plans for the site

Drawing referenced 4859/1/002: Proposed Upper Bench Access Road Cross Section Locations shows the extent of the proposed permit boundary.

## 3.6 Question 5b Provide the relevant sections of a site condition / baseline report if this applies

In accordance with current Agency guidance<sup>1</sup>, a Site Condition Report (SCR) has not been prepared for this waste recovery operation as they do not apply to permanent deposits of waste.

### 3.7 Question 5c - Provide a non-technical summary of your application

The non-technical summary can be found in Section 1.2.

-

<sup>&</sup>lt;sup>1</sup> Microsoft Word - H5 SCR guide for applicants v2 0 4 August 2008.doc (publishing.service.gov.uk)



### 3.8 Question 6 - Environmental risk assessment

An Environmental Risk Assessment Report (ERA) (referenced: K4859-ENV-R005-00) provides an assessment of the potential environmental risks for the proposed recovery activity at Buckton Vale Quarry.



### 4 Application Form Part B4

### 4.1 Question 1 - What waste operations are you applying for?

Churchill Enviro Ltd propose to carry out deposit for waste recovery operations at Buckton Vale Quarry.

It is proposed to use waste classified under the European Waste Catalogue (EWC) codes permitted by Standard Rules permit referenced SR2015 No.39 as the restoration fill proposed for Buckton Vale Quarry as detailed in Table 1. Approximately 266,700 tonnes will be accepted to construct the Upper Bench Access Road.

Table 1 – Proposed Waste Types

01 Waste resulting from exploration, mining, quarrying and physical and chemical treatment of		
minerals		
01 01 02	Wastes from mineral non metalliferous excavation	
01 04 08	Waste gravel and crushed rocks other than those mentioned in 01 04 06	
01 04 09	Waste sand and clays	
10 wastes f	rom thermal processes	
10 12 08	Waste ceramics, bricks, tiles and construction products (after thermal processing)	
10 13 14	Waste concrete	
17 Construc	ction and demolition wastes	
17 01 01	Concrete	
17 01 02	Bricks	
17 01 03	Tiles and ceramics	
17 01 07	Mixture of concrete, bricks, tiles and ceramics other than those mentioned in 17 01 06	
17 05 04	Soil and stones other than those mentioned in 17 05 03	
19 Wastes from waste management facilities		
19 12 09	Minerals (for example sand, stones) only	
20 Municipal wastes (household waste and similar commercial, industrial and institutional wastes)		
including separately collected fractions		
20 02 02	Soil and stones	

### 4.2 Question 2 - Point source emissions to air, water and land

There are no point source emissions to air, water and land.

### 4.3 Question 3a - Technical Standards

A WRP has been approved by the Agency. Operations will also be carried out in accordance with Agency guidance<sup>2</sup> for waste recovery plans and deposit for recovery permits (April, 2021).

<sup>&</sup>lt;sup>2</sup> Waste recovery plans and deposit for recovery permits - GOV.UK (www.gov.uk)



### 4.4 Question 3b - general requirements

The ERA does not require a fugitive emission, odour, or noise/vibration management plan.

### 4.5 Question 3c and Appendix 2 – questions for specific sectors

An Environmental Setting and Site Design (ESSD) report has been submitted with this application (referenced: K4859-ENV-R004-01).

### 4.6 Question 4 - Monitoring

There will be no point source emissions that require monitoring within the constraints of the environmental Permit. Details of the monitoring of potential amenity emissions are detailed in the accompanying ERA.

## **4.7** Appendix 2 – Specific questions for inert waste landfill and deposit for recovery operations

The Waste Acceptance Procedures for the site are included in the WRP.

A Hydrogeological Risk Assessment has (referenced: 4859/R/007/01) has been submitted with this application.

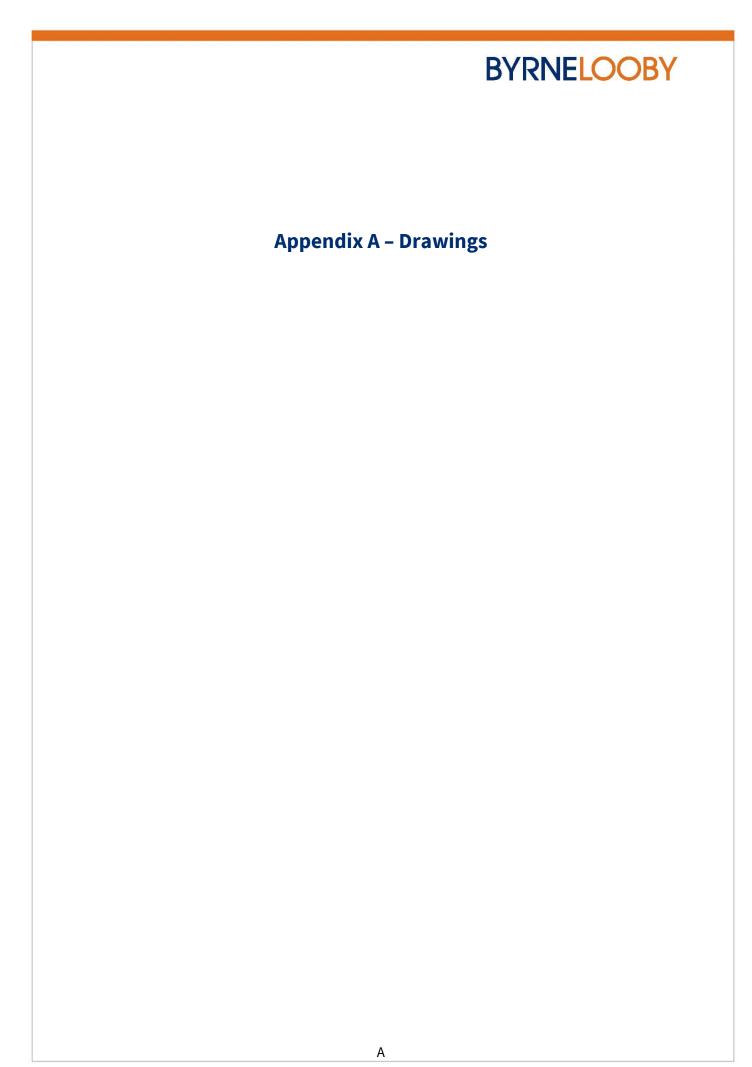
An engineering plan, monitoring plan and closure plan are all detailed in the ESSD.

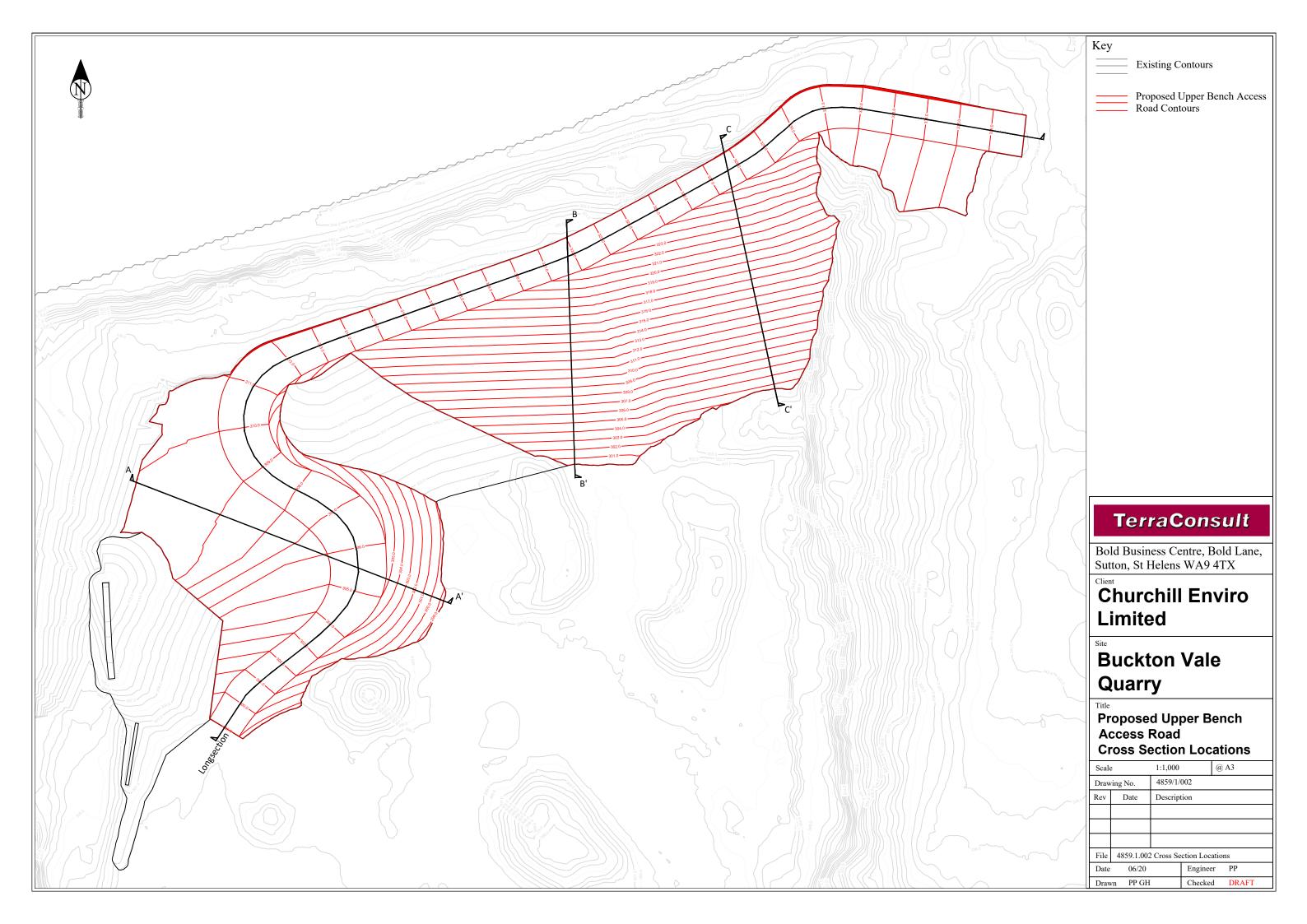


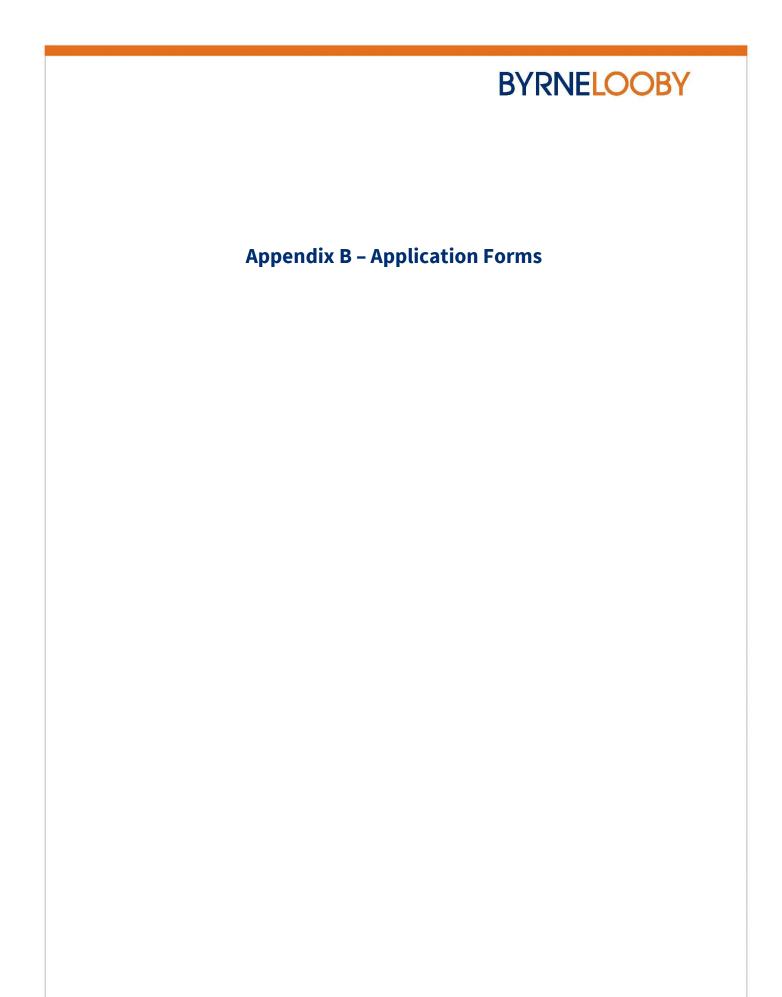
### 5 Application Form Part F1

A payment of £9,207 has been made to the Agency.

7







# Application for an environmental permit Part A – About you



You will need to fill in this part A if you are applying for a new permit, applying to change an existing permit or surrender your permit, or want to transfer an existing permit to yourself. Please check that this is the latest version of the form available from our website.

You can apply online for Waste standard rules environmental permits, bespoke waste permits and bespoke Medium combustion plant permits

Apply online for an environmental permit.

Please read through this form and the guidance notes that came with it.

The form can be:

- saved onto a computer and then filled in. Please note that the form follows a logic that means questions will open or stay closed depending on a previous answer. So you may not be able to enter text in some boxes.
- 2) printed off and filled in by hand. Please write clearly in the answer spaces.

**Note:** if you believe including information on a public register would not be in the interests of national security you must enclose a letter telling us that you have told the Secretary of State. We will not include the information in the public register unless directed otherwise.

It will take less than one hour to fill in this part of the application form.

Where you see the term 'document reference' on the form, give the document references and send the documents with the application form when you've completed it.

#### Contents

- 1 About you
- 2 Applications from an individual
- 3 Applications from an organisation of individuals or charity
- 4 Applications from public bodies
- 5 Applications from companies or corporate bodies
- 6 Your address
- 7 Contact details
- 8 How to contact us
- 9 Where to send your application

Appendix 1 – Date of birth information for installation and waste activities (applications for a new permit or transferring a permit) only

#### 1 About you

Now go to section 6

Are you applying as an individual, an organisation of individuals (for Partnerships) or a public body?	r exam	ple, a partnership), a company (this includes Limited Liability
An individual		Now go to section 2 and if you are applying for a new permit or transferring a permit for an installation or waste activity please also fill in Appendix 1
An organisation of individuals (for example, a partnership)		Now go to section 3 and if you are applying for a new permit or transferring a permit for an installation or waste activity please also fill in Appendix 1
A public body		Now go to section 4
A registered company or other corporate body		Now go to section 5 and if you are applying for a new permit or transferring a permit for an installation or waste activity please also fill in Appendix 1
2 Applications from an individual		
2a Please give us the following details		
Name		
Title (Mr, Mrs, Miss and so on)		
First name		
Last name	1	

EPA Version 14, August 2020 page 1 of 7

### Applications from an organisation of individuals or charity 3 Type of organisation For example, a charity, a partnership, a group of individuals or a Details of the organisation or charity 3b If you are an organisation of individuals, please give the details of the main representative below. If relevant, provide details of other members (please include their title Mr. Mrs and so on) on a separate sheet and tell us the document reference you have given this sheet Contact name Title (Mr, Mrs, Miss and so on) First name Last name Now go to question 3c or section 6 3c Details of charity Full name of charity This should be the full name of the legal entity not any trading name. 3d Company registration number If you are registered with Companies House please tell us your registration number **Charity Commission number** If you are registered with the Charity Commission please tell us your registration number Now go to section 6 Applications from public bodies Type of public body For example, NHS trust, local authority, English county council Name of the public body Please give us the following details of the executive An officer of the public body authorised to sign on your behalf Name Title (Mr, Mrs, Miss and so on) First name Last name Position Now go to section 6 5 Applications from companies or corporate bodies Name of the company **Company registration number** Date of registration (DD/MM/YYYY) If you are applying as a corporate organisation that is not a limited company, please provide evidence of your status and tell us below the reference you have given the document containing this evidence.

EPA Version 14, August 2020 page 2 of 7

Document reference

### 5 Applications from companies or corporate bodies, continued

### 5c Please give details of the directors

If rel	levant, provide details of other directors and company secretary, e given this sheet.	if there is one, on a separate sheet and tell us the reference you
Doci	ument reference	
Deta	ails of company secretary (if relevant) and director/s	
	(Mr, Mrs, Miss and so on)	
	name	
Last	name	
Title	(Mr, Mrs, Miss and so on)	
	name	
	name	
	go to section 6	
6	Your address	
	Your main (registered office) address	
	companies this is the address on record at Companies House.	
	tact name	
	(Mr, Mrs, Miss and so on)	
	name	
	name	
Add		
7144		
Doct	ccode	
	tact numbers, including the area code	
Phoi		
Fax	nie	
Mob	silo	
Ema		
For a		r details, including their title Mr, Mrs and so on. So, if necessary, we given the sheet.
	ument reference	
6b	Main UK business address (if different from above)	
Cont	tact name	
Title	(Mr, Mrs, Miss and so on)	
First	name	
Last	name	
Add	ress	
Post	ccode	

EPA Version 14, August 2020 page 3 of 7

6	Your address, continued	
Cont	tact numbers, including the area code	
Pho	ne	
Fax		
Mob	ile	
Ema	il	
Now	go to section 7	
7	Contact details	
7a	Who can we contact about your application?	
	ll help us if there is someone we can contact if we have any ques authority to act on your behalf.	tions about your application. The person you name should have
Plea	se add a second contact on a separate sheet if this person is not	always available.
Doc	ument reference of this separate sheet	
This	can be someone acting as a consultant or an 'agent' for you.	
Cont	tact name	
Title	(Mr, Mrs, Miss and so on)	
First	name	
Last	name	
Add	ress	
Post	code	
Cont	tact numbers, including the area code	
Pho	ne	
Fax		
Mob	ile	
Ema	il	
7b	Who can we contact about your operation (if different	from question 7a)?
Cont	tact name	
Title	(Mr, Mrs, Miss and so on)	
First	name	
Last	name	
Add	ress	
Post	code	
Cont	tact numbers, including the area code	
Pho	ne	
Fax		
Mob	ile	
Ema	il	

EPA Version 14, August 2020 page 4 of 7

#### 7 Contact details, continued

### 7c Who can we contact about your billing or invoice?

Note: Please provide the name and address that all invoices should	be sent to for your subsistence fees.
As in question 7a	
As in question 7b	
Please give details below if different from question 7a or 7b.	
Contact name	
Title (Mr, Mrs, Miss and so on)	
First name	
Last name	
Address	
Postcode	
Contact numbers, including the area code	
Phone	
Fax	
Mobile	
Email	

#### 8 How to contact us

If you need help filling in this form, please contact the person who sent it to you or contact us as shown below.

General enquiries: 03708 506 506 (Monday to Friday, 8am to 6pm)

Textphone: 03702 422 549 (Monday to Friday, 8am to 6pm)

Email: enquiries@environment-agency.gov.uk

Website: www.gov.uk/government/organisations/environment-agency

If you are happy with our service, please tell us. It helps us to identify good practice and encourages our staff. If you're not happy with our service, please tell us how we can improve it. More information on how to do this is available at: www.gov.uk/government/organisations/environment-agency/about/complaints-procedure.

Please tell us if you need information in a different language or format (for example, in large print) so we can keep in touch with you more easily.

#### 9 Where to send your application

For how many copies to send see the guidance note on part A.

For water discharges by email to PSC-WaterQuality@environment-agency.gov.uk

For waste and installations by email to PSC@environment-agency.gov.uk

For flood risk activity permits send 1 copy only to enquiries@environment-agency.gov.uk or to the local Environment Agency office for where the work is proposed to be carried out.

Or

Permitting Support, NPS Sheffield Quadrant 2 99 Parkway Avenue Parkway Business Park Sheffield S9 4WF

EPA Version 14, August 2020 page 5 of 7

### Feedback

(You don't have to answer this part of the form, but it will help us improve our forms if you do.)		
We want to make our forms easy to fill in and our guidance notes easy to understand. Please use the space below to give us any comments you may have about this form or the guidance notes that came with it.		
How long did it take you to fill in this form?		
We will use your feedback to improve our forms and guidance notes, a simpler.	and to tell the Government how regulations could be made	
Would you like a reply to your feedback?		
Yes please		
No thank you		

Crystal Mark 19101 Clarity approved by
Clarity approved by Plain English Campaign

For Environment Agency use only	
Date received (DD/MM/YYYY)	Payment received?
	No 🗆
Our reference number	Yes   Amount received
	£

EPA Version 14, August 2020 page 6 of 7

## Appendix 1 — Date of birth information for installation and waste activities (applications for a new permit or transferring a permit) only

### Date of birth information in this appendix will not be put onto our Public Register

	you applying as an individual, an organisation of individual ility Partnerships)?	s (for example, a partnership) or a company (this includes Limited
An individual		☐ Now go to 2
An organisation of individuals (for example, a partnership)		☐ Now go to 3
A re	gistered company or other corporate body	☐ Now go to 4
2	Applications from an individual	
Plea	se give us the following details	
Nan	ne	
Date	e of birth (DD/MM/YY)	
3	Applications from an organisation of individuals of	or charity
Deta	ails of the organisation or charity	
	u are an organisation of individuals, please give the date of iils of other members on a separate sheet and tell us the doc	birth details of the main representative below. If relevant, provide sument reference you have given this sheet.
Nan	ne	
Date	e of birth (DD/MM/YY)	
Document reference		
4	Applications from companies or corporate bodies	
Nan	ne of the company	
	ise give the date of birth details for all directors and compan ctors on a separate sheet and tell us the document reference	y secretary if there is one. If relevant, provide those details of other you have given this sheet.
Deta	ails of company secretary (if relevant) and director/s	
Nan	ne	
Date	e of birth (DD/MM/YY)	
Nan	ne	
Date	e of birth (DD/MM/YY)	
Nan	ne	
Date of birth (DD/MM/YY)		
Document reference		

EPA Version 14, August 2020 page 7 of 7

# Application for an environmental permit Part B2 - General - new bespoke permit



Fill in this part of the form together with parts A and F1 if you are applying for a new bespoke permit. You also need to fill in part B3, B4, B5, B6, or B7 (this depends on what activities you are applying for).

Please check that this is the latest version of the form available from our website.

You can apply online for: waste operations; medium combustion plant; and specified generator bespoke environmental permits at <a href="https://apply-for-environmental-permit.service.gov.uk/start/start-or-open-saved">https://apply-for-environmental-permit.service.gov.uk/start/start-or-open-saved</a>

Please read through this form and the guidance notes that came with it.

The form can be:

- 1) saved onto a computer and then filled in.
- 2) printed off and filled in by hand. Please write clearly in the answer spaces

It will take less than two hours to fill in this part of the application form.

#### **Contents**

- 1 About the permit
- 2 About the site (excludes mobile plant)
- 3 Your ability as an operator
- 4 Consultation
- 5 Supporting information
- 6 Environmental risk assessment
- 7 How to contact us

Appendix 1 – Low impact installation checklist

Appendix 2 – Date of birth information for Relevant offences and/or Technical ability questions only

### 1 About the permit

#### 1a Discussions before your application

If you have had discussions with us before your application, give us the permit reference or details on a separate sheet. Tell us below the reference you have given this extra sheet.

Permit or document reference

EPB2 Version 18, Aug 2022 Page 1 of 14

### 1 About the permit, continued

		•		
1b	Is th	ne permit fo	or a site or for mobile plant?	
	Mobil	le plant	Now go to <b>question 1c</b>	
	Site		Now go to section 2	
Not	te: The	term 'mobi	ile plant' does not include mobile sheep dipping units.	
Мо	bile pl	ant only		
1c	Have we told you during pre-application discussions that we believe that a mobile permit is suitable for your activity?			
	No			
	Yes			
1d	Hav	e there bee	n any changes to your proposal since this discussion?	
	No	Now go to	section 3	
	Yes		d send us a description of the activity you want to carry out, highlighting the ou have made since our pre-application discussions	
Dod	cumen	t reference		
No۱	w go to	section 3		
2	Ab	out the s	site (excludes mobile plant)	
2a	Wha	at is the site	e name, address, postcode and national grid reference?	
Site	e name	е		
Ado	dress			
Pos	stcode			
		• • • •		
wat	tional §	gria referen	ce for the site (for example, ST 12345 67890)	

EPB2 Version 18, Aug 2022 Page 2 of 14

### 2 About the site (excludes mobile plant), continued

### 2b What type of regulated facility are you applying for?

Note: if you are applying for more than one regulated facility then go to <u>2c</u>	Note: if you are	applying for	more than	one regulated	facility then	go to <b>2c.</b>
---	------------------	--------------	-----------	---------------	---------------	------------------

Installation

Waste operation

Mining waste operation

Water discharge activity

Groundwater activity (point source)

Groundwater activity (discharge onto land)

What is the national grid reference for the regulated facility (if only one)? (See the guidance notes on part B2.)

As in 2a above

Different from that in 2a Please fill in the national grid reference below

National grid reference for the regulated facility

### Now go to question 2d

## 2c If you are applying for more than one regulated facility on your site, what are their types and their grid references?

See the guidance notes on part B2.

#### Regulated facility 1

National grid reference

1

### What is the regulated facility type?

Installation

Waste operation

Mining waste operation

Water discharge activity

Groundwater activity (point source)

Groundwater activity (discharge onto land)

EPB2 Version 18, Aug 2022 Page 3 of 14

### 2 About the site (excludes mobile plant), continued

<b>Regulated</b> National g	facility 2 rid reference
	e regulated facility type?
Install	
Waste	operation
Mining	g waste operation
Water	discharge activity
Groun	dwater activity (point source)
Groun	dwater activity (discharge onto land)
them to us	al copies of this page or separate sheets if you have a long list of regulated facilities. Send s with your application form. Tell us below the reference you have given these extra sheets.
Document	reference
Now go to	question 2d
2d Low	impact installations (installations only)
Are any of	the regulated facilities low impact installations?
No	
Yes	If yes, tell us how you meet the conditions for a low impact installation (see the guidance notes on part B2 – Appendix 1).
Document	reference
I	
	e box to confirm you have filled in the low impact installation checklist in <b>appendix 1</b> for each ted facility
2e Trea	ting batteries
Are you pl	anning to treat batteries? (See the guidance notes on part B2.)
No	
Yes	Tell us how you will do this, send us a copy of your explanation and tell us below the reference you have given this explanation
Document	reference for the explanation
I	

EPB2 Version 18, Aug 2022 Page 4 of 14

#### About the site (excludes mobile plant), continued 2

#### **ə**f Shin recycling

Zi Silip recycling	
Is your activity covered by the Ship Recycling Re	gulations 2015? (See the guidance notes on part B2.)
No	
•	end us a copy of your explanation and your facility reference numbers you have given these documents
Document reference for the explanation	
I	
Document reference for the facility recycling pla	n
2g Multi-operator installation	
If the site is a multi-operator site (that is there is the table below the application reference for ea	more than one operator of the installation) then fill in ch of the other permits.
Table 1 – Other permit application references	
- V 1111	
3 Your ability as an operator	
If you are only applying for a standalone water of	lischarge or for a groundwater activity, you only have to

fill in **question 3d**.

### **Relevant offences**

Applies to all except standalone surface water discharges and groundwater discharges (see the guidance notes on part B2).

3a1 Have you, or any other relevant person, been convicted of any relevant offence?

No Now go to question 3b

Please give details below Yes

Page 5 of 14 EPB2 Version 18, Aug 2022

### Name of the relevant person

First name	Last name
Position held at the time of the	offence
Name of the court where the ca	se was dealt with
Date of the conviction (DD/MM	/YYYY)
L	
Offence and penalty set	
Date any appeal against the conviction will be heard (DD/MM/YYYY)	
L	
· · · · · · · · · · · · · · · · · · ·	give us details of other relevant offences and tell us below the
ence number you have given the	e extra sheet.

Please also complete the details in **Appendix 2**.

#### **Technical ability** 3b

### Relevant waste operations only (see the guidance notes on part B2).

Please indicate which of the two schemes you are using to demonstrate you are technically competent to operate your facility and the evidence you have enclosed to demonstrate this.

### ESA/EU skills

Please select one of the following:

I have enclosed a copy of the current Competence Management System certificate

or

We will have a certified Competence Management System within 12 months and have enclosed evidence of the contract with an accredited certification body

EPB2 Version 18, Aug 2022 Page 6 of 14

### CIWM/WAMITAB scheme

Your answers below must relate to the person(s) providing technically competent management when the permitted activities start.

Please select **one** of the following:

I have enclosed a copy of:

the relevant qualification certificate/s

or

evidence of deemed competence

or

**Environment Agency assessment** 

or

evidence of nominated manager status under the transitional provisions for previously exempt activities

and, if deemed competent or Agency-assessed, or nominated manager, or if the original qualification is over two years old:

I have enclosed a copy of the relevant current continuing competence certificate/s

- The technically competent manager will complete their qualification within four weeks of starting the permitted activities and I have enclosed evidence of their registration with WAMITAB or their EPOC booking as appropriate
- For medium- and high-risk tier activities other than landfill

The technically competent manager will complete the qualification within 12 months and I have enclosed evidence of their registration with WAMITAB and, where relevant, EPOC booking.

I understand they must complete either four specified units of the relevant qualification or an EPOC within four weeks of the permitted activities commencing

For each technically competent manager please give the following information. If necessary, use a separate sheet to give us these details and tell us below the document reference you have given the extra sheet.

Title (Mr, Mrs, Miss and so on)			
First name	Last name		
Phone	Mobile		
Email			
I	1		

EPB2 Version 18, Aug 2022 Page 7 of 14

Please provide the environmental permit number/s and site address for all other waste activities that the proposed technically competent manager provides technical competence for, including permits held by other operators. Continue on a separate sheet as required.

,		C:ta adduses	·	Dantanda
Permit nui	mber	Site address		Postcode
		<u> </u>		
Document	reference			
l			1	
Now go to	guestion 3			
	•	e the details in <b>Append</b>	lix 2	
	•	. the details in <u>Append</u>	<u> </u>	
			ata anamatiana anlu	
	·	,	waste operations only.	
	•	<u> </u>	ssly make a statement that is false or misleadir r anyone else), you may be committing an offe	• , ,
_			les) Regulations 2016.	nce under the
Do you, or	any releva	nt person, or a compa	ny in which you (or they) (or any relevant perso	on) were a
relevant pe	erson, hav	e current or past bankr	ruptcy or insolvency proceedings against you?	
No				
Yes	Please giv	e details below, includ	ding the required set-up costs (including infras	tructure),
	maintenai assessed	nce and clean up costs	s for the proposed facility against which a credi	it check may be

We may want to contact a credit reference agency for a report about your business's finances.

EPB2 Version 18, Aug 2022 Page 8 of 14

### Landfill, Category A mining waste facilities and mining waste facilities for hazardous waste only

How do you plan to make financial provision (to operate a landfill or a mining waste facility you need to show us that you are financially capable of meeting the obligations of closure and aftercare)?

	Renewable bonds
	Cash deposits with the Environment Agency
	Other – provide comprehensive details
Do	cument reference
	ovide a cost profile and expenditure plan of your estimated costs throughout the aftercare period of ur site.
Do	cument plan reference
ı	

### Now go to question 3d

### 3d Management systems (all)

You must have an effective, written management system in place that identifies and reduces the risk of pollution. You may show this by using a certified scheme or your own system.

Your permit requires you (as the operator) to ensure that you manage and operate your activities in accordance with a written management system.

You need to be able to explain what happens at each site and which parts of the overall management system apply. For example at some sites you may need to show you are carrying out additional measures to prevent pollution because they are nearer to sensitive locations than others.

For waste and installation permits only: your management system must also explain your resilience to climate change.

You can find guidance on management systems on our website at <a href="https://www.gov.uk/guidance/">https://www.gov.uk/guidance/</a> develop-a-management-system-environmental-permits

Tick this box to confirm that you have read the guidance and that your management system will meet our requirements

What management system will you provide for your regulated facility?

ISO 14001
BS 8555 (Phases 1–5)
Green dragon
Own management system
EMAS Global
Other

Please make sure you send us a summary of your management system with your application.

Document reference/s

EPB2 Version 18, Aug 2022 Page 9 of 14

### 4 Consultation

Fill in 4a to 4c for installations and waste operations and 4d for installations only.

Could the waste operation or installation involve releasing any substance into any of the following?

4a A sewer managed by a sewerage underta
--

No

Yes Please name the sewerage undertaker

### 4b A harbour managed by a harbour authority?

Nο

Yes Please name the harbour authority

## 4c Directly into relevant territorial waters or coastal waters within the sea fisheries district of a local fisheries committee?

No

Yes Please name the fisheries committee

#### 4d Is the installation on a site for which:

4d1 a nuclear site licence is needed under section 1 of the Nuclear Installations Act 1965?

No

Yes

4d2 a policy document for preventing major accidents is needed under regulation 5 of the Control of Major Accident Hazards Regulations 2015, or a safety report is needed under regulation 7 of those Regulations?

No

Yes

### 5 Supporting information

### 5a Provide a plan or plans for the site

#### But not any mobile plant

Clearly mark the site boundary or discharge point, or both. Also include site drainage plans, site layout plans, and plant design drawings/process flow diagrams (as required).

(See the guidance notes on part B2.)

Document reference/s of the plans

EPB2 Version 18, Aug 2022 Page 10 of 14

### 5 Supporting information, continued

### 5b Provide the relevant sections of a site condition/baseline report if this applies

See the guidance notes on part B2 for what needs to be marked on the plan.

	•	
1		1

If you are applying for an installation, tick the box to confirm that you have sent in a baseline report

### 5c Provide a non-technical summary of your application

See the guidance notes on part B2.

Document reference of the report

Document reference of the summary

### 5d Are you applying for an activity that includes the storage of combustible wastes?

This applies to all activities excluding standalone water and groundwater discharges.

No

Yes Provide a fire prevention plan (see the guidance notes on part B2). You need to highlight any changes you have made since your pre-application discussions.

Document reference of the plan

### 6 Environmental risk assessment

Provide an assessment of the risks each of your proposed regulated facilities poses to the environment. The risk assessment must follow the methodology set out in 'Risk assessments for your environmental permit' at <a href="https://www.gov.uk/guidance/risk-assessments-for-your-environmental-permit">https://www.gov.uk/guidance/risk-assessments-for-your-environmental-permit</a> or an equivalent method.

Document reference for the assessments

### 7 How to contact us

If you have difficulty using this form, please contact the person who sent it to you or contact us as shown below.

General enquiries: 03708 506 506 (Monday to Friday, 8am to 6pm)

Textphone: 03702 422 549 (Monday to Friday, 8am to 6pm)

Email: enquiries@environment-agency.gov.uk

Website: www.gov.uk/government/organisations/environment-agency

If you are happy with our service, please tell us. It helps us to identify good practice and encourages our staff. If you're not happy with our service, please tell us how we can improve it.

Please tell us if you need information in a different language or format (for example, in large print) so we can keep in touch with you more easily.

EPB2 Version 18, Aug 2022 Page 11 of 14

#### How to contact us, continued 7

Feedback
(You don't have to answer this part of the form, but it will help us improve our forms if you do.)
We want to make our forms easy to fill in and our guidance notes easy to understand. Please use the space below to give us any comments you may have about this form or the guidance notes that came with it.
How long did it take you to fill in this form?
We will use your feedback to improve our forms and guidance notes, and to tell the Government how regulations could be made simpler.
Would you like a reply to your feedback?
Yes please
No thank you



For Environment Agency use only Date received (DD/MM/YYYY)	Our reference number
Payment received?	
No	
Yes	
Amount received (£)	

EPB2 Version 18, Aug 2022 Page 12 of 14 Plain English Campaign's Crystal Mark does not apply to Appendix 1.

### Appendix 1 - Low impact installation checklist

See the guidance notes on part B2.

Installation reference			
Condition	Response		Do you meet this?
A – Management techniques	Provide references to show how your application meets A		Yes
	References		No
B - Aqueous waste	Effluent created m³/day		Yes
			No
C – Abatement systems	Provide references to show how your application meets C		Yes
	References		No
D – Groundwater	Do you plan to release any hazardous substances or non-		
	hazardous pollutants into the ground?		Yes
	Yes		No
	No		
E – Producing waste	Hazardous waste Tonnes per ye	ear	Yes
	Non-hazardous waste Tonnes p	er year	No
F – Using energy	Peak energy consumption MW		Yes
r – osing energy			No
G – Preventing accidents	Do you have appropriate measures to prevent spills and major releases of liquids?		
	Yes		Yes
	No		No
	Provide references to show how your application meets G		
	References		
H – Noise	Provide references to show how your application meets H		Yes
	References		No
I – Emissions of polluting substances	Provide references to show how your application meets I		Yes
	References		No
J – Odours	Provide references to show how your application meets J		Yes
	References		No
K – History of keeping to the regulations	Say here whether you have been involved in any enforcement action (as described in 'Appendix 1 – Compliance history' section of part B2 guidance notes)	Yes No	

EPB2 Version 18, Aug 2022 Page 13 of 14

# Appendix 2 — Date of birth information for Relevant offences and/or Technical ability questions only

Date of birth information in this appendix will not be put onto our Public Register.

Have you filled in the Relevant Offences question?
Yes
No
Have you filled in the Technical ability question?
Yes
No
Relevant Offences – date of birth information
Please give us the following details
Name

Date of birth (DD/MM/YYYY)

Technical ability – date of birth information
Name

Date of birth (DD/MM/YYYYY)

EPB2 Version 18, Aug 2022 Page 14 of 14

# Application for an environmental permit Part B4 - New bespoke waste operation permit



Fill in this part of the form, together with parts A, B2 and F1, if you are applying for a new bespoke permit for a waste operation. Please check that this is the latest version of the form available from our website.

Please read through this form and the guidance notes that came with it.

You can apply online for waste bespoke environmental permits.

Apply online for an environmental permit.

The form can be:

- saved onto a computer and then filled in. Please note that the form follows a logic that means questions will open or stay closed depending on a previous answer. So you may not be able to enter text in some boxes.
- 2) printed off and filled in by hand. Please write clearly in the answer spaces.

It will take less than three hours to fill in this part of the application form.

#### Contents

- 1 What waste operations are you applying for?
- 2 Point source emissions to air, water and land
- 3 Operating techniques
- 4 Monitoring
- 5 How to contact us

Appendix 1 – Specific questions for the recovery to land for agricultural benefit of compost like outputs from the treatment of mixed municipal solid wastes

Appendix 2 – Specific questions for inert waste landfill and

Appendix 2 – Specific questions for inert waste landfill and deposit for recovery operations

### 1 What waste operations are you applying for?

Fill in Table 1a with details of what you are applying for.

Fill in a separate table for each waste operation you are applying for. Use a separate sheet if you have a long list and send it to us with your application form. Tell us below the reference you have given the extra sheet.

Document reference

#### Types of waste accepted

For each line in Table 1a, fill in a separate document to list those wastes you will accept on the site for that operation, giving the List of Wastes catalogue code (search for 'Technical guidance on how to assess and classify waste' at www.gov.uk/government/organisations/environment-agency). If you need to exclude waste from your activity or facility by restricting the description, quantity, physical nature, hazardous properties, composition or characteristic of the waste, include these in the document. Send it to us with your application form.

EPB4 Version 12, August 2020 page 1 of 9

### 1 What waste operations are you applying for?, continued

### Table 1a - Waste operations which do not form part of an installation

Name of the waste operation	Description of the waste operation	Annex I (D codes) and Annex II (R codes) and descriptions	Hazardous waste treatment capacity (if this applies) (See note 1)	Non-hazardous waste treatment capacity (if this applies) (See note 1)
Add extra rows if you need them. If you do not have enough room, go to the line below or send a separate document and give us the document reference here	Use the description from the guidance. Include any extra detail that you think would help to accurately describe what you want to do			
For all waste operations	Total storage capacity (see note 2)	1		
	Annual throughput (tonnes each year)			

#### Notes

- 1 By 'capacity', we mean:
  - the total landfill capacity (cubic metres) for landfills
  - the total treatment capacity (tonnes each day) for waste treatment
  - the total storage capacity (tonnes) for waste-storage operations
- 2 By 'total storage capacity', we mean the maximum amount of waste in tonnes you store on the site at any one time.

EPB4 Version 12, August 2020 page 2 of 9

#### 1 What waste operations are you applying to vary?, continued

Please provide the document reference. You can use Table 1b as a template.

If you want to accept any waste with a code ending in 99, you must provide more information and a full description of the waste in the document, (for example, detailing the source, nature and composition of the waste). Where you only want to receive specific wastes within a waste code you can provide further details of the waste you want to receive. Where a waste is dual coded you should use both codes for the waste.

Document reference

#### Table 1b – Template example – types of waste accepted and restrictions

Waste code	Description of the waste
Example	Example
02 01 08*	Agrochemical waste containing hazardous substances
18 01 03*	Infectious clinical waste, not contaminated with chemicals or medicines – human healthcare (may contain sharps) for alternative treatment
17 05 03*/17 06 05*	Non-hazardous soil from construction or demolition contaminated with fragments of asbestos cement sheet

#### 1c Deposit for recovery purposes (see Appendix 4 and the guidance notes on part B4)

Are you applying for a waste recovery activity involving the permanent deposit on waste on land for construction or land reclamation (including landfill restoration)?  No	
Yes	
No Go to section 2  Yes Please send us a copy of your restoration plan in accordance with our guidance at	
Yes Please send us a copy of your restoration plan in accordance with our guidance at	
nttps://www.gov.uk/guidunte/tandnit operators environmental permits/restore your tandnit site	
Have we advised you during pre-application discussions that we believe the activity is waste recovery?  No $\square$ Go to section 2  Yes $\square$	
Have there been any changes to your proposal since the discussions?  No   Yes   I	
Please send us a copy of your waste recovery plan that complies with our guidance at https://www.gov.uk/guidance/waste-recovery plans-and-permits. You need to highlight any changes you have made since your pre-application discussions. Also give us the refere number of the document with your justification.	
Please note that there is an additional charge for the assessment of a waste recovery plan that must be submitted as part of this application. For the charge see https://www.gov.uk/topic/environmental-management/environmental-permits.	
Document reference	

EPB4 Version 12, August 2020 page 3 of 9

#### 2 Point source emissions to air, water and land

Fill in Table 2 below with details of the point source emissions that result from the operating techniques at each of your waste operations.

Fill in one table for each waste operation.

#### **Table 2 – Emissions**

Table E Ellissions	1				
Name of the waste operation					
Point source emissions to air					
Emission point reference and location	Source	Parameter	Quantity	Unit	
Point source emissions to water (other than s	1		1	T.,	
Emission point reference and location	Source	Parameter	Quantity	Unit	
Point source emissions to sewers, effluent tre	eatment plants or oth	er transfers off site	L	L	
Emission point reference and location	Source	Parameter	Quantity	Unit	
			,		
Point source emissions to land					
Emission point reference and location	Source	Parameter	Quantity	Unit	

EPB4 Version 12, August 2020 page 4 of 9

#### **Supporting information**

#### 3 Operating techniques

#### 3a Technical standards

Fill in Table 3a for each waste operation you refer to in Table 1a above and list the 'appropriate measures' you are planning to use. If you are using the standards set out in the relevant technical guidance(s) (TGN) there is no need to justify using them within your documents in Table 3a.

You must justify your decisions in a separate document if:

- there is no technical standard
- the technical guidance provides a choice of standards, or
- you plan to use another standard

This justification could include a reference to the Environmental Risk Assessment provided in part B2 of the application form.

Table 3a should summarise:

- the operations undertaken
- the measures you will use to control the emissions from your process, as identified in your risk assessment or the relevant technical guidance
- how you will meet other standards set out in the relevant technical guidance

#### Table 3a - Technical standards

Fill in a separate table for each waste operation.

Waste operation		
Description of the waste operation Add extra rows if you need them	Appropriate measure (TGN reference)	Document reference (if appropriate)

In all cases, describe the type of facility or operation you are applying for and provide site infrastructure plans, location plans and process flow diagrams or block diagrams to help describe the operations and processes undertaken. Give the document references you use for each plan, diagram and description.

ocument reference	1	

#### 3b General requirements

Fill in a separate table for each waste operation.

#### Table 3b - General requirements

Name of the waste operation	
If the technical guidance or your risk assessment shows that emissions of substances not controlled by emission limits are an important issue, send us your plan for managing them	Document reference or references
If the technical guidance or your risk assessment shows that odours are an important issue, send us your odour management plan.	Document reference or references
If your activity type is listed in the guidance document 'Control and monitor emissions for your environmental permit' as needing an odour management plan, or your risk assessment shows that odours are an important issue, you need to send us your odour management plan.	
If the technical guidance or your risk assessment shows that noise or vibration are important issues, send us your noise or vibration management plan (or both)	Document reference or references

EPB4 Version 12, August 2020 page 5 of 9

#### 3 Operating techniques, continued

We may need to ask for management plans or risk assessments in other circumstances based on our regulatory experience. If you are unsure as to whether you need to submit a management plan with your application, please discuss this with the Environment Agency prior to submission.

Search for 'Risk assessment for your environmental permit' at www.gov.uk/government/organisations/environment-agency.

#### 3c Information for specific sectors

For some of the sectors, we need more information to be able to set appropriate conditions in the permit. This is as well as the information you may provide in sections 5, 6 and 7. For those activities listed in Table 3c, you must answer the questions in the related document.

#### Table 3c - Questions for specific sectors

Sector	Appendix
Recovery to land for agricultural benefit of compost like outputs from the treatment of mixed municipal solid wastes	See the questions in appendix 1
Inert landfill and deposit of waste on land for construction, land reclamation, restoration or improvement	See the questions in appendix 2

#### **General information**

#### 4 Monitoring

#### 4a Describe the measures you use for monitoring emissions by referring to each emission point in Table 2 above

You should also describe any environmental monitoring. Tell us:

- how often you use these measures
- the methods you use
- the procedures you follow to assess the measures

Document reference

#### 4b Point source emissions to air only

Provide an assessment of the sampling locations used to measure point source emissions to air. The assessment must use M1 (search for 'M1 sampling requirements for stack emission monitoring' at www.gov.uk/government/organisations/environment-agency).

Document reference of the assessment

#### 5 How to contact us

If you need help filling in this form, please contact the person who sent it to you or contact us as shown below.

General enquiries: 03708 506 506 (Monday to Friday, 8am to 6pm)

Textphone: 03702 422 549 (Monday to Friday, 8am to 6pm)

Email: enquiries@environment-agency.gov.uk

Website: www.gov.uk/government/organisations/environment-agency

If you are happy with our service, please tell us. It helps us to identify good practice and encourages our staff. If you're not happy with our service, please tell us how we can improve it.

Please tell us if you need information in a different language or format (for example, in large print) so we can keep in touch with you more easily.

EPB4 Version 12, August 2020 page 6 of 9

simpler.

Yes please

No thank you

Would you like a reply to your feedback?

# Feedback (You don't have to answer this part of the form, but it will help us improve our forms if you do.) We want to make our forms easy to fill in and our guidance notes easy to understand. Please use the space below to give us any comments you may have about this form or the guidance notes that came with it. How long did it take you to fill in this form? We will use your feedback to improve our forms and guidance notes, and to tell the Government how regulations could be made

Crystal Mark 19105 Clarity approved by Plain English Campaign
---

For Environment Agency use only	
Date received (DD/MM/YYYY)	Payment received?
	No 🗆
Our reference number	Yes Amount received
	£

EPB4 Version 12, August 2020 page 7 of 9

#### Plain English Campaign's Crystal Mark does not apply to appendices 1 to 2.

Appendix 1 - Specific questions for the recovery to land for agricultural benefit of compost like outputs from the treatment of mixed municipal solid wastes

	ed o		on of your compost like outputs (CLO). This should be treatment (MBT) process over a 12-month period and
Docı	ımen	nt reference	
2 of T		ease provide an agricultural benefit assessment for t 6.15 and should be signed and dated by an appropri	he use of your CLO. This should be based on section 2 ate technical expert
Docı	ımen	nt reference	
	Sche	•	to soil and food chain receptors. This should be based outline showing the boundary of the area being treated
•	locati	ions where the waste will be stored and spread	
		spring, well or borehole used to supply water for domestic or f g treated	ood production purposes that is within 250 metres of the area
	any s treate		roduction purposes that is within 50 metres of the area being
	Wale		ervation, proposed or Special Protections Area in England and which are within 500 metres of the place where waste is to be
•	any G	ocation of public rights of way Groundwater Source Protection Zones Ice watercourses	
•	any b	ouildings or houses within 250 metres of the area being treate drains within the boundary	ed
Doci	ımen	it reference	
<b>4</b> No	Are □	e the technical standards and measures fully in line of Provide justification for departure from TGN 6.15 and a copy	with those set out in section 3 of TGN 6.15?  y of the proposed technical standards, measures or procedures
		Document reference	
Yes			
App	end	lix 2 – Specific questions for inert waste landfill	and deposit for recovery operations
1	Ple	ease provide your Environmental Setting and Site De	sign (ESSD) report
Docı	ımen	nt reference	
Note	: You	should use the Environment Agency template to help you de	velop an environmental setting and site design (ESSD) report.
2	Ple	ease provide your Waste Acceptance Procedures (inc	luding Waste Acceptance Criteria)
Docı	ımen	nt reference	
<b>3</b> No Yes	Hav	ve you provided a hydrogeological risk assessment Please refer to the section of your ESSD that explains why the Document reference	
<b>4</b> No Yes	Hav	ve you completed an outline engineering plan for the Please refer to the section of your ESSD that explains why the Document reference	
<b>5</b> No	Hav	ve you provided a stability risk assessment (SRA) fo Please refer to the section of your ESSD that explains why th	•

EPB4 Version 12, August 2020 page 8 of 9

Document reference

#### Appendix 2 - Specific questions for inert waste landfill and deposit for recovery operations, continued

6	Hav	ve you completed a monitoring plan for the site?	
No		Please refer to the section of your ESSD that explains why	his is unnecessary for your site
Yes		Document reference	
7	Hav	ve you completed a plan for closing the site and pro	ocedures for looking after the site once it has closed?
No		If no for deposit for recovery activities please refer to the state	ection of your ESSD that explains why this is unnecessary for your
Yes		For inert waste landfill you must provide a closure plan	
		Document reference	
Spr	eadir	ng waste to support plant growth	
8a	Doe	es the activity involve the deposit of waste to creat	e or treat a growing medium (R10 for land treatment)?
No			
Yes			
8b qua	•	ou answered 'yes' to question 8a, does the R10 act of the growing medium (e.g. soil conditioner to imp	ivity include the spreading of waste to improve the rove existing soil profile)?
No			
Yes		Go to question 8c	
8c	If y	ou have answered 'Yes' to question 8b, have you co	ompleted a benefit statement?
No		Please explain why	
		Document reference	
Yes			

Note: Refer to our guidance when completing your statement (including EPR 8.01, section 6).

EPB4 Version 12, August 2020 page 9 of 9

# Application for an environmental permit Part F1 – Charges and declarations



Fill in this part for all applications for installations, waste operations, mining waste operations, water discharges, point source groundwater discharges and groundwater discharges onto land. Please check that this is the latest version of the form available from our website.

Please read through this form and the guidance notes that came with it.

The form can be:

- saved onto a computer and then filled in. Please note that the form follows a logic that means questions will open or stay closed depending on a previous answer. So you may not be able to enter text in some boxes.
- printed off and filled in by hand. Please write clearly in the answer spaces.

It will take less than two hours to fill in this part of the application form.

#### Contents

- 1 Working out charges
- 2 Payment
- 3 Privacy notice
- 4 Confidentiality and national security
- 5 Declaration
- 6 Application checklist
- 7 How to contact us
- 3 Where to send your application

Each individual who is applying for their name to appear on the permit must complete the declaration in section 5. You will have to print a separate copy of the declaration page for each additional individual to complete.

#### 1 Working out charges

You must fill in this section.

You have to submit an application fee with your application. You can find out the charge by searching for 'Environment Agency charging scheme and guidance: environmental permits' at www.gov.uk/government/organisations/environment-agency.

Please remember that the charges are revised on 1 April each year and that there is an annual subsistence charge to cover the costs we incur in the ongoing regulation of the permit.

#### Table 1 - Type of application (fill number of activity being applied for in each column)

Installation	Waste	Mining waste	Medium Combustion Plant (MCP)/Specified Generator (SG)	Groundwater spreading onto land

#### Table 2 – Charge type (A)

Charge activity reference	Charge activity description	What are you applying to do? E.g. new, minor variation, normal variation, substantial variation, surrender, low risk surrender, transfer	Amount
e.g. 1.17.3	e.g. Sect 5.2 landfill for hazardous waste	e.g. transfer	e.g. £5,561
Total A			

EPF1 Version 13, August 2020 page 1 of 8

#### 1 Working out charges (you must fill in this section), continued

#### Table 3 – Additional assessment charges (B)

Part 1.19 Ch	arges for plans and assessments			Tick appropriate
Reference	Plan or assessment		Charge	
1.19.1	Waste recovery plan	Waste recovery plan		
1.19.2	Habitats assessment (except where the application activity is a flo	od risk activity)	£779	
1.19.3	Fire prevention plan (except where the application activity is a farn installation)	ning	£1,241	
1.19.4	Pests management plan (except where the application activity is a installation)	farming	£1,241	
1.19.5	Emissions management plan (except where the application activitinstallation)	is a farming	£1,241	
1.19.6	Odour management plan (except where the application activity is a installation)	a farming	£1,246	
1.19.7	Noise and vibration management plan (except where the applicati farming installation)	on activity is a	£1,246	
1.19.8	Ammonia emissions risk assessment (intensive farming application	ns only)	£620	
1.19.9	Dust and bio-aerosol management plan (intensive farming applica	tions only)	£620	
	Advertising		£500	
Total B				
Cheque Postal order Cash Credit or del Electronic tr	Dit card  ansfer (for example, BACS)	cation		ing cash with the
	- 1			
How to pay				
•	y neque, postal order or cash			
Cheque deta	• • •			
•				
Amount				
	make cheques or postal orders payable to 'Environment Agency' and adoption on a second contract of the contrac			e' written across them
	the name of your company and application reference number on the hafuture date on them.	e back of your ch	eque or postal	order. <b>We will not</b> acce
	ecommend sending cash through the post. If you cannot avoid this, rapplication reference details. Please tick the box below to confirm			oostal service and
have enclo	sed cash with my application			

EPF1 Version 13, August 2020 page 2 of 8

#### 2 Payment, continued

#### Paying by credit or debit card

If you are paying by credit or debit card we can call you. We will destroy your card details once we have processed your payment. We can accept payments by Visa, MasterCard or Maestro card only.

Please call me to arrange payment by debit or debit card

#### Paying by electronic transfer BACS reference

If you choose to pay by electronic transfer you will need to use the following information to make your payment.

Company name Environment Agency

Company address SSCL (Environment Agency), PO Box 797, Newport Gwent, NP10 8FZ

Bank RBS/NatWest

Address London Corporate Service Centre, CPB Services, 2nd Floor, 280 Bishopsgate, London EC2M 4RB

Sort code 60-70-80
Account number 10014411
Account name EA RECEIPTS
Payment reference number PSCAPPXXXXXYYY

You need to create your own reference number. It should begin with PSCAPP (to reflect that the application is for a permitted activity) and it should include the first five letters of the company name (replacing the X's in the above reference number) and a unique numerical identifier (replacing the Y's in the above reference number). The reference number that you supply will appear on our bank statements.

If you are making your payment from outside the United Kingdom, it must be in sterling. Our IBAN number is GB23NWK60708010014411 and our SWIFTBIC number is NWBKGB2L.

If you do not quote your reference number, there may be a delay in processing your payment and application.

Provide a unique reference number for the application,

i.e. do not only use the company name only

State who is paying (full name and whether this is the agent/

applicant/other)

Fee paid f \_\_\_\_\_

Date payment sent (DD/MM/YYYY)

Now read section 3 below

You should also email your payment details and reference number to ea\_fsc\_ar@gov.sscl.com.

#### 3 Privacy notice

The Environment Agency runs the environmental permit application service.

We are the data controller for this service. A data controller determines how and why personal information is processed.

Our personal information charter explains:

- your rights
- what we do with your personal information

We're allowed to process your personal information because we have official authority as the environmental regulator. We need this information to carry out a task in the public interest that is set out in law. As the data controller, when you apply for an environmental permit, we have a legal obligation to process your personal data under the Environmental Permitting Regulations. The second lawful basis for processing your personal data is to comply with this legal obligation.

We need your personal information to process your environmental permit application. If you do not give us this information we cannot issue a permit to you. After we've issued a permit to you, we use your personal information:

- to check that you're complying with your permit
- during any potential enforcement action

#### What personal information we collect

If you're the individual applicant, director or company secretary of a company applying or a technically competent manager we need your:

- name
- date of birth

EPF1 Version 13, August 2020 page 3 of 8

#### 3 Privacy notice, continued

- address
- email address

If you're the agent, consultant, employee responsible for the activity or the employee responsible for billing and invoicing we need your:

- name
- address
- email address

If you're the applicant we need details of any:

- convictions
- bankruptcy

We also collect any questions or feedback you leave, including your email address if you contact us.

#### Your responsibility with other people's personal information

If you've included personal information about other people on your application, you must tell them. You must provide them with a copy of this privacy notice so that they know how their personal information will be used.

#### What we do with your personal information

We use your personal information to help us decide whether to issue you with a permit.

The information (except dates of birth) is available online on our consultation website during the consultation period. This website is available to everyone so your information may be seen outside the European Economic Area.

After consultation we put all the information (except dates of birth) you give us in your application on our public register.

If you can demonstrate that any information you send us is commercially or industrially confidential, we'll consider withholding that information from our public register.

If you think that the information you'll send us may be a threat to national security you must contact the Secretary Of State before you apply. You must still send us that information with your application. We will not include this information on our public register unless the Secretary of State decides it can be included.

See the environmental permitting guidance for guidance on national security.

We may use your email address to contact you for user research to improve our service. You don't have to take part in the research.

#### Where your personal information is processed and stored

We store and process your personal information on servers in the UK. We will not host your personal information outside the European Economic Area.

We do not use your personal information to make an automated decision or for automated profiling.

#### How long we keep your personal information

We keep your personal information while your permit is in use and for 7 years after you surrender your permit. If the permit is for a landfill site, we keep the data for 10 years after surrender.

#### Removing personal information from the public register

We will remove your personal information from the public register if:

- you withdraw your application
- we refuse your application and the time limit for appealing the decision has expired or an appeal is dismissed
- the information is no longer relevant for public participation purposes under the Environmental Permitting Regulations

#### **Contact**

Our Data Protection Team gives independent advice. They monitor how the Environment Agency uses your personal information.

If you have questions or concerns about how we process personal information, or to make a complaint or request relating to data protection, please contact:

Address: Data Protection Team

Environment Agency Horizon House Deanery Road Bristol BS1 5AH

EPF1 Version 13, August 2020 page 4 of 8

#### 3 Privacy notice, continued

Email: dataprotection@environment-agency.gov.uk

You can also make a complaint to the Information Commissioner's Office (ICO).

The ICO is the supervisory authority for data protection legislation. The ICO website has a full list of your rights under data protection legislation.

Now read section 4 below

#### 4 Confidentiality and national security

#### Confidentiality

We will normally put all the information in your application on a public register of environmental information. However, we may not include certain information in the public register if this is in the interests of national security, or because the information is confidential.

You can ask for information to be made confidential by enclosing a letter with your application giving your reasons. If we agree with your request, we will tell you and not include the information in the public register. If we do not agree with your request, we will let you know how to appeal against our decision, or you can withdraw your application. You can find guidance on confidentiality in 'Environmental permitting guidance: core guidance', published by Defra and available via our website at www.gov.uk/government/organisations/environment-agency.

Only tick the box below if you wish to claim confidentiality for your	applicatio
Please treat the information in my application as confidential	

#### **National** security

You can tell the Secretary of State that you believe including information on a public register would not be in the interests of national security. You must enclose a letter with your application telling us that you have told the Secretary of State and you must still include the information in your application. We will not include the information in the public register unless the Secretary of State decides that it should be included.

You can find guidance on national security in 'Environmental permitting guidance: core guidance', published by Defra and available via our website at www.gov.uk/government/organisations/environment-agency.

You cannot apply for national security via this application.

Now fill in section 5

#### 5 Declaration

If you knowingly or carelessly make a statement that is false or misleading to help you get an environmental permit (for yourself or anyone else), you may be committing an offence under the Environmental Permitting (England and Wales) Regulations 2016.

A relevant person should make the declaration (see the guidance notes on part F1). An agent acting on behalf of an applicant is NOT a relevant person.

Each individual (or individual trustee) who is applying for their name to appear on the permit must complete this declaration. You will have to print a separate copy of this page for each additional individual to complete.

If you are transferring all or part of your permit, both you and the person receiving the permit must make the declaration. You must fill in the declaration directly below; the person receiving the permit must fill in the declaration under the heading 'For transfers only'.

Note: we will issue a letter to both current and new holders to confirm the transfer. If you are changing address we will need to send this letter to your new address; therefore please tell us your new address in a separate letter.

If you are unable to trace one or more of the current permit holders please see below under the transfers declaration.

I declare that the information in this application is true to the best of my knowledge and belief. I understand that this application may be refused or approval withdrawn if I give false or incomplete information.

If you deliberately make a statement that is false or misleading in order to get approval you may be prosecuted.

I confirm that my standard facility will fully meet the rules that I have applied for (this only applies if the application includes standard facilities)	
Tick this box to confirm that you understand and agree with the declaration above, then fill in the details below (you do not have to provide a signature as well)	
Tick this box if you do not want us to use information from any ecological survey that you have supplied with your application (for further information please see the guidance notes on part F1)	П

EPF1 Version 13, August 2020 page 5 of 8

5	Declaration, continued	
Nam	e	
Title (Mr, Mrs, Miss and so on)		
First	name	
Last	name	
	ehalf of levant; for example, a company or organisation and so on)	
Posit	tion levant; for example, in a company or organisation and so on)	
Toda	y's date (DD/MM/YYYY)	
For t	ransfers only – declaration for person receiving the permit	
	evant person should make the declaration (see the guidance no ant person.	tes on part F1). An agent acting on behalf of an applicant is NOT a
	clare that the information in this application to transfer an envirce of. I understand that this application may be refused or approval	
abov	e: If you cannot trace a person or persons holding the permit you we. Please contact us to discuss this and supply evidence in your nit holders.	
If you	u deliberately make a statement that is false or misleading in ord	er to get approval you may be prosecuted.
decla	this box to confirm that you understand and agree with the aration above, then fill in the details below do not have to provide a signature as well)	
Nam	e	
Title	(Mr, Mrs, Miss and so on)	
First	name	
Last	name	
	ehalf of levant; for example, a company or organisation and so on)	L
Posit	tion levant; for example, in a company or organisation and so on)	
Toda	y's date (DD/MM/YYYY)	
Now	go to section 6	
6	Application checklist	
You	must fill in this section.	
•	ur application is not complete we will return it to you. If you aren'application.	t sure about what you need to send, speak to us before you submit
You	must do the following:	
	plete legibly all parts of this form that are relevant to you and activities	
	tify relevant supporting information in the form and send it the application	
nece need	all the documents you are sending in the table below. If essary, continue on a separate sheet. This separate sheet also is to have a reference number and you should include it in the below	
	new permits or any changes to the site plan, provide a plan that ts the standards given in the guidance note on part F1	
	ide a supporting letter for any claim that information is idential	
Get the declaration completed by a relevant person (not an agent)		
Send	the correct fee	П

EPF1 Version 13, August 2020 page 6 of 8

#### 6 Application checklist, continued

Question reference	Document title	Document reference

#### 7 How to contact us

If you need help filling in this form, please contact the person who sent it to you or contact us as shown below.

General enquiries: 03708 506 506 (Monday to Friday, 8am to 6pm)

Textphone: 03702 422549 (Monday to Friday, 8am to 6pm)

Email: enquiries@environment-agency.gov.uk

Website: www.gov.uk/government/organisations/environment-agency

If you are happy with our service, please tell us. It helps us to identify good practice and encourages our staff. If you're not happy with our service, or you would like us to review a decision we have made, please let us know. More information on how to do this is available at: https://www.gov.uk/government/organisations/environment-agency/about/complaints-procedure.

Please tell us if you need information in a different language or format (for example, in large print) so we can keep in touch with you more easily.

#### 8 Where to send your application

For how many copies to send see the guidance note on part F1.

Please send your filled in application form to:

For water discharges by email to PSC-WaterQuality@environment-agency.gov.uk

For waste and installations by email to PSC@environment-agency.gov.uk

Or

Permitting Support, NPS Sheffield Quadrant 2 99 Parkway Avenue Parkway Business Park Sheffield S9 4WF

Do you want all information to be sent to you by email?

Please tick this box if you wish to have all communication about this application sent via email (we will use the details provided in part A)

EPF1 Version 13, August 2020 page 7 of 8

П

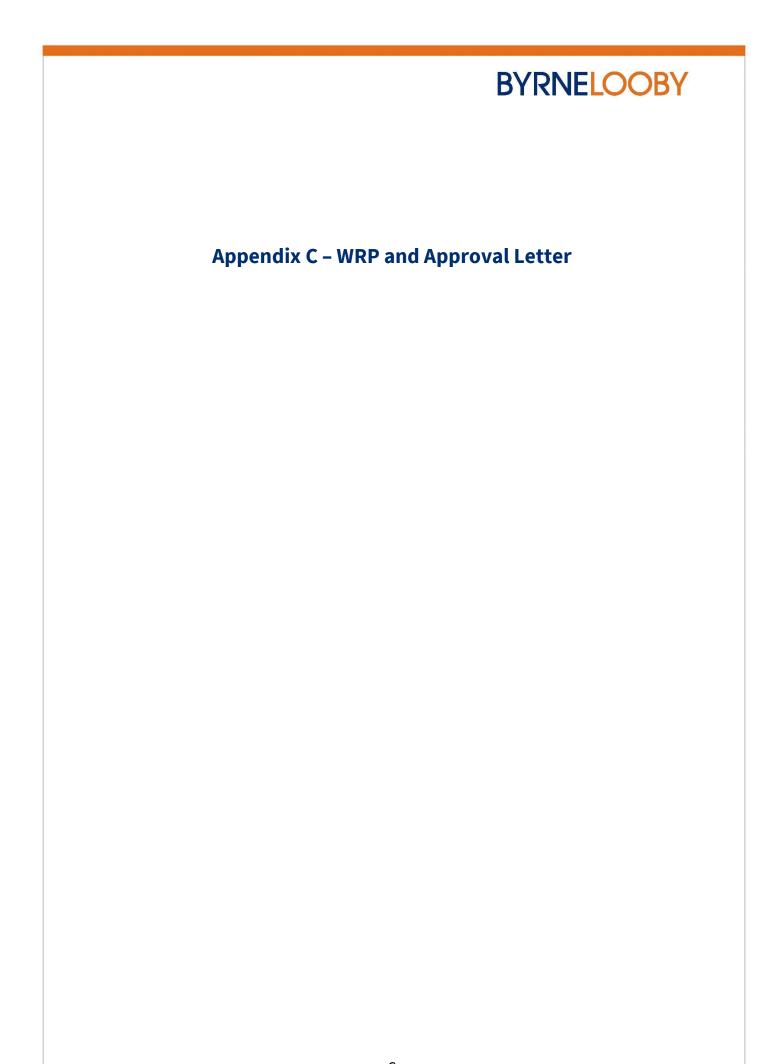
#### Feedback

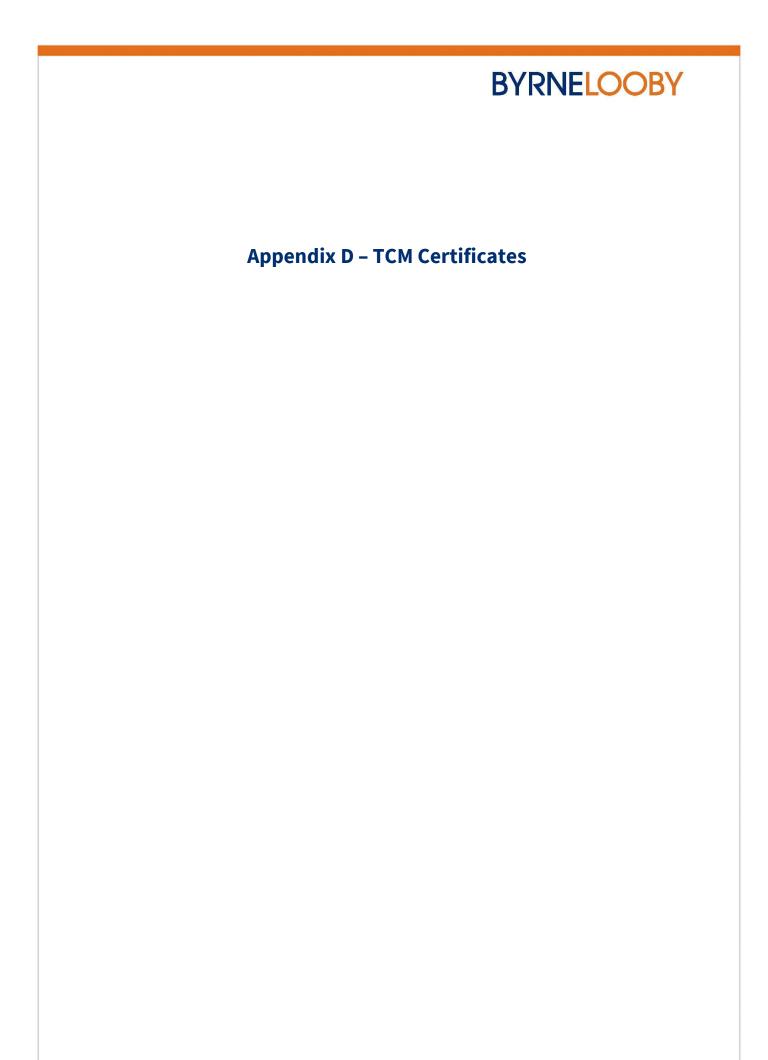
(You don't have to answer this part of the form, but it will help us improve our forms if you do.)			
We want to make our forms easy to fill in and our guidance notes easy to understand. Please use the space below to give us any comments you may have about this form or the guidance notes that came with it.			
How long did it take you to fill in this form?			
We will use your feedback to improve our forms and guidance notes, a simpler.	and to tell the Government how regulations could be made		
Would you like a reply to your feedback?			
Yes please			
No thank you			

19132 Clarity approved by Plain English Campaign
--

For Environment Agency use only	
Date received (DD/MM/YYYY)	Payment received?
	No 🗆
Our reference number	Yes Amount received
	f

EPF1 Version 13, August 2020 page 8 of 8







WASTE MANAGEMENT INDUSTRY TRAINING AND ADVISORY BOARD

CERTIFICATE No: 08071

# CERTIFICATE OF TECHNICAL COMPETENCE

This Certificate confirms that

Terence Annis

has demonstrated the standard of technical competence required for the management of a facility of the type set out below

Facility Type:

Level 4 in Waste Management Operations -

Managing Treatment Hazardous Waste (4TMH)



**Authorising Signatures:** 

**Director General** 

Director

Date of issue:

15 September 2006



### **Continuing Competence Certificate**

#### This certificate confirms that

#### **Terence Annis**

Has met the relevant requirements of the Continuing Competence scheme for the following award(s) which will remain current for two years from 09/03/2022

LIN

Landfill - Inert Waste

LNH

Landfill - Non Hazardous Waste

**TMNH** 

Treatment - Non Hazardous Waste

Expiry Date: 09/03/2024

Verification date: 08/03/2022

Authorised:

**Professional Services Director** 

Learner ID: 3648

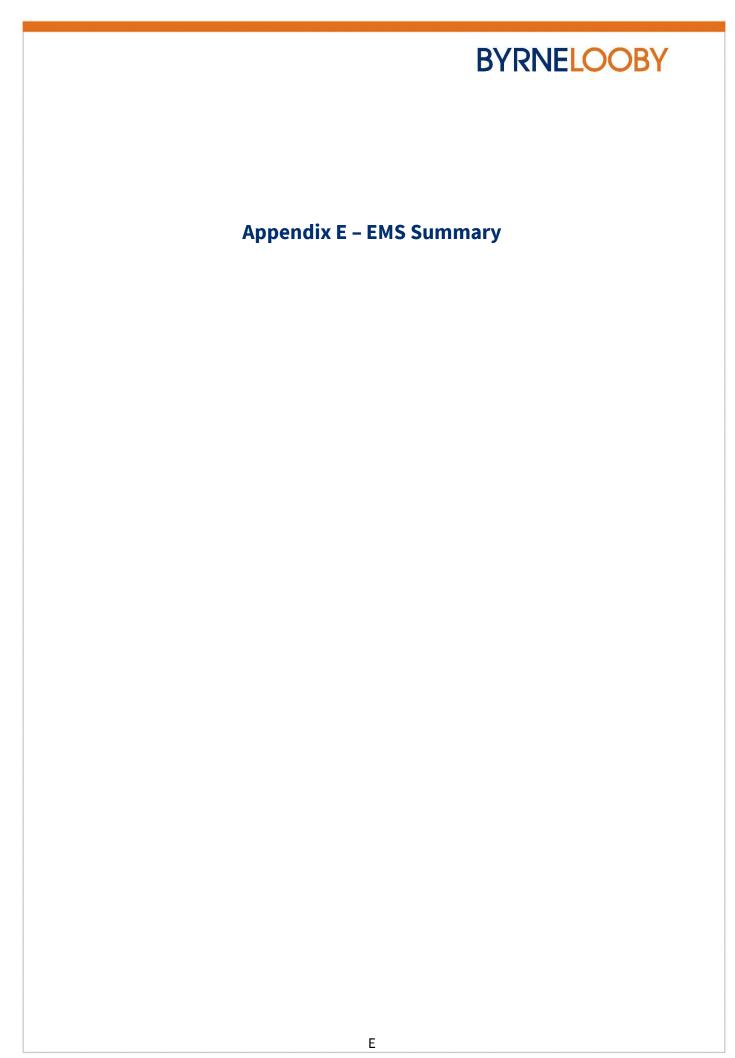
Certificate No.: 5194568

Date of Issue: 09/03/2022

**CIWM Chief Executive Officer** 









# CHURCHILL ENVIRO LIMITED ENVIRONMENTAL MANAGEMENT SYSTEM

#### **CONTENTS**

1	INTE	RODUCTION	3
	1.1	Preface	3
	1.2	Purpose of the document	3
	1.3	The operator	3
2	REG	ULATORY COMPLIANCE	4
	2.1	Register of regulations	4
3	CON	/IPANY ORGANISATION	5
	3.1	Organogram	5
	3.2	Responsibilities	5
4	OPE	RATIONAL CONTROL PROCEDURES	6
	4.1	Waste acceptance procedures	6
	4.2	Waste handling	
	4.3	Control of dust and aerosols	10
	4.4	Control of odours	10
	4.5	Control of noise and vibration	10
	4.6	Control of mud and debris	11
5	ACC	IDENT MANAGEMENT PLAN	11
	5.1	Recording and investigation of accidents and near-misses	11
	5.2	Stability	11
	5.3	Emergency action plans	11
	5.4	Action in the event of non-compliance	13
	5.5	Recording of complaints and near-misses	13
6	EVA	LUATION OF ENVIRONMENTAL PERFORMANCE	13
	6.1	Objective of monitoring	
	6.2	Sampling methodology	13

#### Churchill Enviro Ltd Environmental Management System



6	.3 Procedure for monitoring groundwaters	14
6	.4 Procedure for monitoring surface waters	15
6	.5 Procedure for monitoring ground gas	15
6	.6 Leachate quality sampling	16
6	.7 Maintenance of monitoring infrastructure	
6	.8 Monitoring targets and objectives	17
6	.9 Site audits	17
7 N	MANAGEMENT, DOCUMENTATION AND RECORDS	18
7	.1 Management responsibilities	18
7	.2 Performance targets	18
7	.3 Maintenance of records	19
8 R	REVIEW	19

#### **APPENDICES**

Churchill Enviro Limited Environmental Policy and Recycling Statement Churchill Enviro Limited Sub-Contractors Environmental Policy

**REVISIONS** 



# **BYRNELOOBY**

www.byrnelooby.com

Email: info@byrnelooby.com