

Saltfleet to Gibraltar Point Strategy Review – Draft Strategy Consultation: Summary report

This report was created on Monday 02 September 2019 at 10:33.

The consultation ran from 03/06/2019 to 25/08/2019.

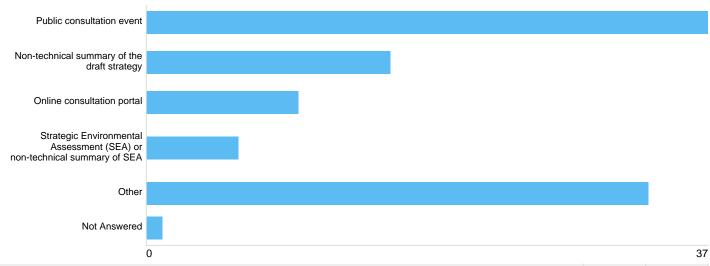
Contents

Question 1: How did you learn about the strategy? Please tick all those that apply.	2
How did you learn about the strategy?	2
If other please specify	2
Question 2: Please provide an email address or postal address if you would like us to keep you informed of further developments	2
regarding this strategy review.	
Email Address	2
Question 3: Please state whether you give consent to have your responses published once the consultation closes. This will	2
exclude any personal information that could be used to identify you.	
Publish Response	2
Question 4: Are you responding as an individual or as part of an organisation?	3
Individual or Organisation	3
If organisation please state	3
Question 5: What is your interest in the strategy area	3
Interest	3
If other please state	3
Question 6: Please indicate how you feel about the following statements choosing the appropriate response in the drop down boxes:	4
Question: "The Environment Agency's draft strategy proposals to manage coastal flood risk over the next 100 years are clearly so	ot 1
out."	Ct T
Choose the appropriate response:	4
Comments:	4
Question: "This strategy can adapt to change based on the identified triggers."	4
Please choose appropriate response:	4
Comments:	5
	5
Question: "The strategy makes clear how government funding is applied, including potential third-party funding contributions."	
Choose the appropriate response	5
Comments:	5
Question: "The introduction of structures to sustain beach levels and reduce sand movement along the beach provides the best	5
solution for tidal flood risk management in the strategy area for the long-term future."	_
Choose the appropriate response:	5
Comments:	6
Question: "I am confident that coastal flood risk between Saltfleet and Gibraltar Point will continue to be managed over the next	6
100 years."	
Choose the appropriate response:	6
Comments:	6
Question 7: Regarding the consultation, how satisfied are you with the following?	7
Question : The information provided	7
Choose the appropriate response:	7
Comments:	7
Question : Helpfulness of staff (if applicable)	7
Choose the appropriate response:	7
Comments:	7
Question : Online consultation tool (if applicable)	8
Choose the appropriate response:	8
Comments:	8
Question : Overall consultation experience:	8
Choose the appropriate response:	8
Comments:	8
Question 8: Do you have any further comments on the consultation?	8
Your comments:	8



Question 1: How did you learn about the strategy? Please tick all those that apply.

How did you learn about the strategy?



Option	Total	Percent
Public consultation event	37	45.12%
Non-technical summary of the draft strategy	16	19.51%
Online consultation portal	10	12.20%
Strategic Environmental Assessment (SEA) or non-technical summary of SEA	6	7.32%
Other	33	40.24%
Not Answered	1	1.22%

If other please specify

There were 34 responses to this part of the question.

Question 2: Please provide an email address or postal address if you would like us to keep you informed of further developments regarding this strategy review.

Email Address

There were **56** responses to this part of the question.

Question 3: Please state whether you give consent to have your responses published once the consultation closes. This will exclude any personal information that could be used to identify you.

Publish Response





Option	Total	Percent
Yes	66	80.49%
No	16	19.51%
Not Answered	0	0%

Question 4: Are you responding as an individual or as part of an organisation?

Individual or Organisation



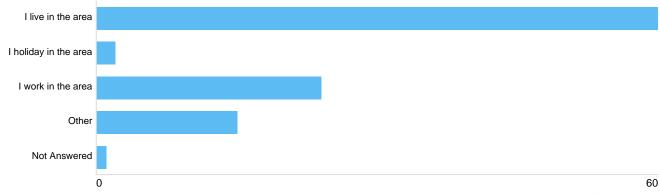
Option	Total	Percent
Individual	76	92.68%
Organisation	6	7.32%
Not Answered	0	0%

If organisation please state

There were **9** responses to this part of the question.

Question 5: What is your interest in the strategy area

Interest



Option	Total	Percent
I live in the area	60	73.17%
I holiday in the area	2	2.44%
I work in the area	24	29.27%
Other	15	18.29%
Not Answered	1	1.22%

If other please state

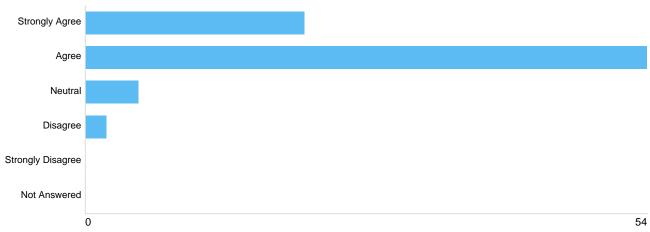
There were 17 responses to this part of the question.



Question 6: Please indicate how you feel about the following statements choosing the appropriate response in the drop down boxes:

Question : "The Environment Agency's draft strategy proposals to manage coastal flood risk over the next 100 years are clearly set out."

Choose the appropriate response:



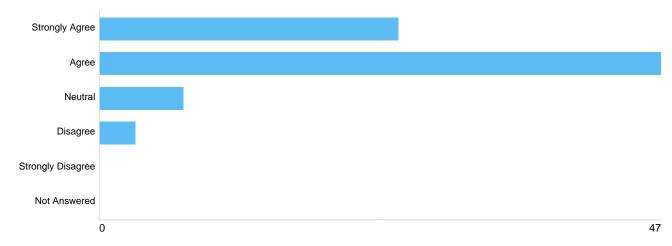
Option	Total	Percent
Strongly Agree	21	25.61%
Agree	54	65.85%
Neutral	5	6.10%
Disagree	2	2.44%
Strongly Disagree	0	0%
Not Answered	0	0%

Comments:

There were 5 responses to this part of the question.

Question: "This strategy can adapt to change based on the identified triggers."

Please choose appropriate response:





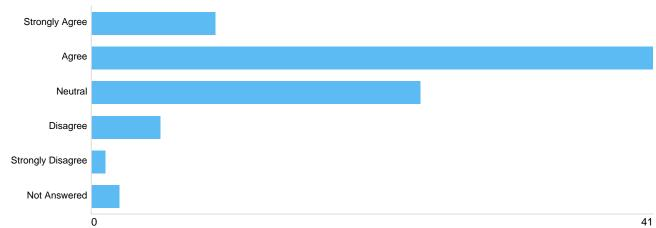
Option	Total	Percent
Strongly Agree	25	30.49%
Agree	47	57.32%
Neutral	7	8.54%
Disagree	3	3.66%
Strongly Disagree	0	0%
Not Answered	0	0%

Comments:

There were 6 responses to this part of the question.

Question: "The strategy makes clear how government funding is applied, including potential third-party funding contributions."

Choose the appropriate response



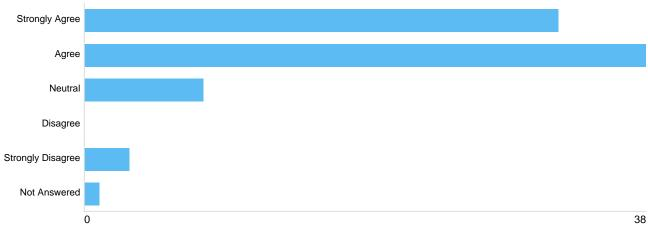
Option	Total	Percent
Strongly Agree	9	10.98%
Agree	41	50.00%
Neutral	24	29.27%
Disagree	5	6.10%
Strongly Disagree	1	1.22%
Not Answered	2	2.44%

Comments:

There were 5 responses to this part of the question.

Question: "The introduction of structures to sustain beach levels and reduce sand movement along the beach provides the best solution for tidal flood risk management in the strategy area for the long-term future."

Choose the appropriate response:





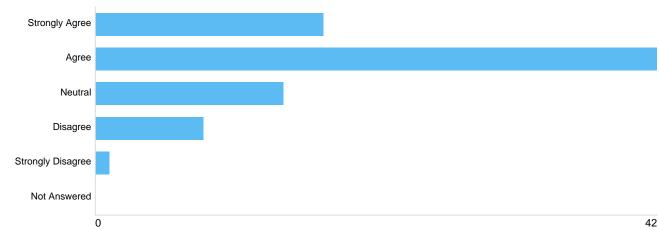
Option	Total	Percent
Strongly Agree	32	39.02%
Agree	38	46.34%
Neutral	8	9.76%
Disagree	0	0%
Strongly Disagree	3	3.66%
Not Answered	1	1.22%

Comments:

There were **9** responses to this part of the question.

Question : "I am confident that coastal flood risk between Saltfleet and Gibraltar Point will continue to be managed over the next 100 years."

Choose the appropriate response:



Option	Total	Percent
Strongly Agree	17	20.73%
Agree	42	51.22%
Neutral	14	17.07%
Disagree	8	9.76%
Strongly Disagree	1	1.22%
Not Answered	0	0%

Comments:

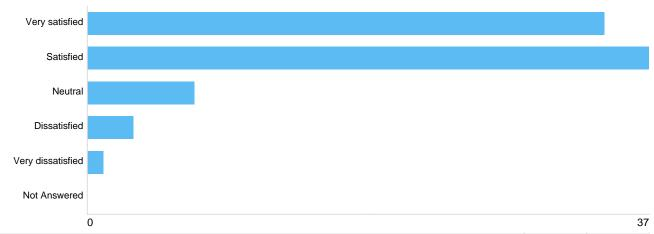
There were 15 responses to this part of the question.



Question 7: Regarding the consultation, how satisfied are you with the following?

Question: The information provided

Choose the appropriate response:



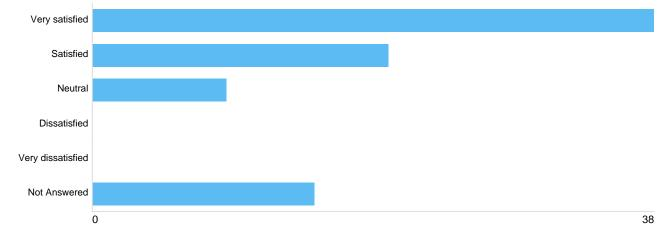
Option	Total	Percent
Very satisfied	34	41.46%
Satisfied	37	45.12%
Neutral	7	8.54%
Dissatisfied	3	3.66%
Very dissatisfied	1	1.22%
Not Answered	0	0%

Comments:

There were **7** responses to this part of the question.

Question: Helpfulness of staff (if applicable)

Choose the appropriate response:



C		00
Option	Total Percen	nt
Very satisfied	38 46.34%	ó
Satisfied	20 24.39%	ó
Neutral	9 10.98%	o o
Dissatisfied	0 0%	
Very dissatisfied	0 0%	
Not Answered	15 18.29%	, o

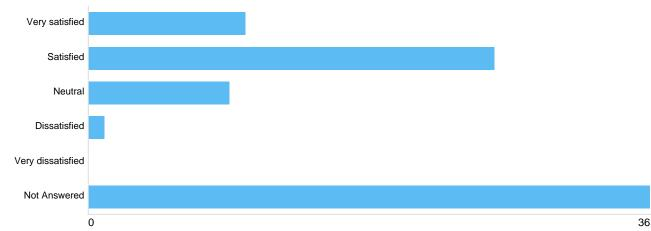
Comments:

There were 5 responses to this part of the question.



Question: Online consultation tool (if applicable)

Choose the appropriate response:



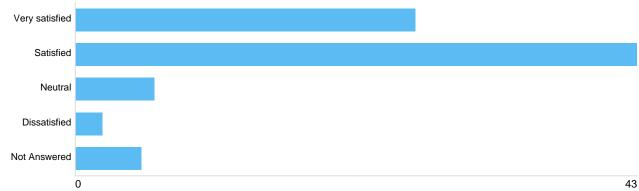
Option	Total	Percent
Very satisfied	10	12.20%
Satisfied	26	31.71%
Neutral	9	10.98%
Dissatisfied	1	1.22%
Very dissatisfied	0	0%
Not Answered	36	43.90%

Comments:

There was 1 response to this part of the question.

Question: Overall consultation experience:

Choose the appropriate response:



•		
Option	Total	Percent
Very satisfied	26	31.71%
Satisfied	43	52.44%
Neutral	6	7.32%
Dissatisfied	2	2.44%
Not Answered	5	6.10%

Comments:

There were ${\bf 2}$ responses to this part of the question.

Question 8: Do you have any further comments on the consultation?

Your comments:

There were **41** responses to this part of the question.